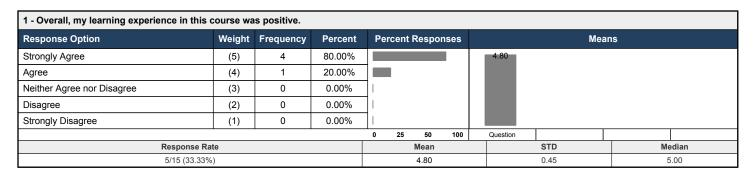
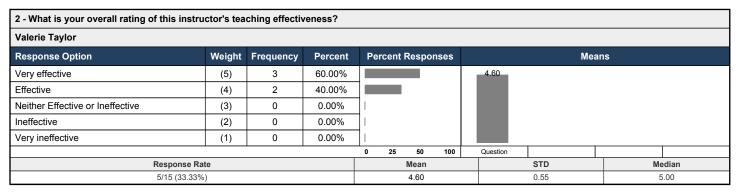
Course: DigGraphicsw/IllustratorI.X1.Sp17.Online: Dig Graphics w/Illustrator I.X1.Sp17.Online

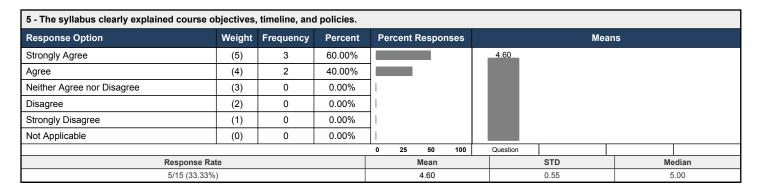




3 - What is your overall rating of this course?											
Response Option	Weight	Frequency	Percent	Percent Responses		Means					
Excellent	(5)	2	40.00%			4.40					
Good	(4)	3	60.00%								
Neither good nor poor	(3)	0	0.00%	1							
Poor	(2)	0	0.00%]							
Very poor	(1)	0	0.00%								
	•			0 25 50 100	-	Question					
Response Rate				Mean		STD		Median			
5/15 (33.33%)				4.40	0.55			4.00			

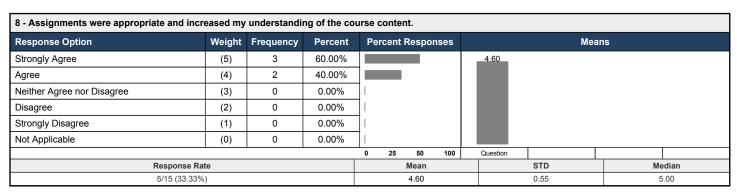
4 - Did you receive a syllabus (on paper or digital) at the beginning of the semester?												
Response Option	Weight	Frequency	Percent	Pe	rcent	Respo	nses	Means				
Yes	(1)	5	100.00%									
No	(2)	0	0.00%]				1.00				
				0	25	50	100	Question				
Response Rate				Mean					STD	Me	edian	
5/15 (33.33%)			1.00					0.00	1	1.00		

Course: DigGraphicsw/IllustratorI.X1.Sp17.Online: Dig Graphics w/Illustrator I.X1.Sp17.Online



6 - The course was well organized.	6 - The course was well organized.											
Response Option	Weight	Frequency	Percent	Perce	ent Re	espons	es	Means				
Strongly Agree	(5)	4	80.00%					4.80				
Agree	(4)	1	20.00%									
Neither Agree nor Disagree	(3)	0	0.00%	1								
Disagree	(2)	0	0.00%	1								
Strongly Disagree	(1)	0	0.00%									
Not Applicable	(0)	0	0.00%	1								
	•			0 2	25	50	100	Question				
Respo	onse Rate				M	ean			STD	Me	edian	
5/15 (33.33%)				4.80					0.45	Į.	5.00	

7 - The course was academically and/or c	7 - The course was academically and/or creatively challenging.												
Response Option	Weight	Frequency	Percent	Percent	Respons	es		Mea	ns				
Strongly Agree	(5)	4	80.00%				4.80						
Agree	(4)	1	20.00%										
Neither Agree nor Disagree	(3)	0	0.00%	1									
Disagree	(2)	0	0.00%	1									
Strongly Disagree	(1)	0	0.00%]									
Not Applicable	(0)	0	0.00%]									
				0 25	50	100	Question						
Response R	ate				Mean			STD	Me	dian			
5/15 (33.33%)				4.80				0.45	5.00				



Course: DigGraphicsw/IllustratorI.X1.Sp17.Online: Dig Graphics w/Illustrator I.X1.Sp17.Online

9 - The instructor was well prepa	9 - The instructor was well prepared.												
Valerie Taylor													
Response Option	Weight	Frequency	Percent	Percent Responses		Меа	ans						
Strongly Agree	(5)	4	80.00%		4.80								
Agree	(4)	1	20.00%										
Neither Agree nor Disagree	(3)	0	0.00%	1									
Disagree	(2)	0	0.00%	1									
Strongly Disagree	(1)	0	0.00%	1									
Not Applicable	(0)	0	0.00%										
				0 25 50 100	Question								
R		Mean	STD		Median								
5/15 (33.33%)				4.80		0.45	5.00						

10 - The instructor used class time	0 - The instructor used class time effectively.												
Valerie Taylor													
Response Option	Weight	Frequency	Percent	Percent Responses		Mea	ns						
Strongly Agree	(5)	3	60.00%		4.75								
Agree	(4)	1	20.00%										
Neither Agree nor Disagree	(3)	0	0.00%										
Disagree	(2)	0	0.00%	1									
Strongly Disagree	(1)	0	0.00%	1									
Not Applicable	(0)	1	20.00%										
	•			0 25 50 100	Question								
Res		Mean		STD	Median								
5/15 (33.33%)				4.75		0.50	5.00						

(5)	Frequency 3	Percent 60.00%	Percent Responses	_4.60_	Mea	ns	
	-	60.00%		4.60			
(4)							
	2	40.00%					
(3)	0	0.00%]				
(2)	0	0.00%]				
(1)	0	0.00%	1				
(0)	0	0.00%	1				
'			0 25 50 100	Question			
	(2)	(2) 0 (1) 0 (0) 0	(2) 0 0.00% (1) 0 0.00% (0) 0 0.00%	(2) 0 0.00% (1) 0 0.00% (0) 0 0.00% (1) (1) 0 0.00% (1) (1) (1) (1) (1) (1) (1) (1) (1) (1)	(2) 0 0.00%	(2) 0 0.00%	(2) 0 0.00% (1) 0 0.00% (0) 0.00% (0

12 - The instructor was able to com	2 - The instructor was able to communicate the subject matter well.											
Valerie Taylor												
Response Option	Weight	Frequency	Percent	Percent I	Response	es		Mea	ns			
Strongly Agree	(5)	3	60.00%				4.60					
Agree	(4)	2	40.00%									
Neither Agree nor Disagree	(3)	0	0.00%	1								
Disagree	(2)	0	0.00%	1								
Strongly Disagree	(1)	0	0.00%]								
Not Applicable	(0)	0	0.00%]								
				0 25	50 1	00	Question					
Response Rate					Mean			STD		dian		
5/15 (33.33%)				4.60				0.55	5.00			

Course: DigGraphicsw/IllustratorI.X1.Sp17.Online: Dig Graphics w/Illustrator I.X1.Sp17.Online

13 - The instructor's interactions	13 - The instructor's interactions with students were helpful and respectful.												
Valerie Taylor													
Response Option	Weight	Frequency	Percent	Percent Responses		Mea	ins						
Strongly Agree	(5)	4	80.00%		4.80								
Agree	(4)	1	20.00%										
Neither Agree nor Disagree	(3)	0	0.00%	1									
Disagree	(2)	0	0.00%	1									
Strongly Disagree	(1)	0	0.00%										
Not Applicable	(0)	0	0.00%										
				0 25 50 100	Question								
F		Mean		STD	Median								
5/15 (33.33%)				4.80		0.45	5.00						

14 - The instructor motivated me to	4 - The instructor motivated me to do my best work.												
Valerie Taylor													
Response Option	Weight	Frequency	Percent	Percent Responses		Mea	ns						
Strongly Agree	(5)	4	80.00%		4.80								
Agree	(4)	1	20.00%										
Neither Agree nor Disagree	(3)	0	0.00%	1									
Disagree	(2)	0	0.00%	I									
Strongly Disagree	(1)	0	0.00%	I									
Not Applicable	(0)	0	0.00%	I									
	·			0 25 50 100	Question								
Res		Mean		STD	Median								
5/15 (33.33%)				4.80		0.45	5.00						

15 - The instructor was respectful of eth	nic and cult	ural differenc	es and diver	se points of view.									
Valerie Taylor	Valerie Taylor												
Response Option	Weight	Frequency	Percent	Percent Responses		Mea	ans						
Strongly Agree	(5)	4	80.00%		4.80								
Agree	(4)	1	20.00%										
Neither Agree nor Disagree	(3)	0	0.00%]									
Disagree	(2)	0	0.00%										
Strongly Disagree	(1)	0	0.00%]									
Not Applicable	(0)	0	0.00%										
				0 25 50 100	Question								
Response		Mean		STD	Median								
5/15 (33.		4.80		0.45	5	.00							

16 - The instructor taught with enthusiasm.												
Valerie Taylor												
Response Option	Weight	Frequency	Percent	Percent	Response	es		Mea	ns			
Strongly Agree	(5)	4	80.00%				4.80					
Agree	(4)	1	20.00%									
Neither Agree nor Disagree	(3)	0	0.00%									
Disagree	(2)	0	0.00%	1								
Strongly Disagree	(1)	0	0.00%]								
Not Applicable	(0)	0	0.00%]								
	·			0 25	50	100	Question					
Response Rate					Mean			STD		dian		
5/15 (33.33%)					4.80			0.45	5.00			

Course: DigGraphicsw/IllustratorI.X1.Sp17.Online: Dig Graphics w/Illustrator I.X1.Sp17.Online

Instructor: Valerie Taylor *
Response Rate: 7/15 (46.67 %)

17 - The facilities and equipment provided were adequate for the course. Please describe any inadequacies in the Other comments? section below.											1.	
Response Option	Weight	Frequency	Percent	Perc	ent R	lespon	ses	Means				
Strongly Agree	(5)	4	80.00%					4.80				
Agree	(4)	1	20.00%									
Neither Agree nor Disagree	(3)	0	0.00%	1								
Disagree	(2)	0	0.00%	1								
Strongly Disagree	(1)	0	0.00%	1								
Not Applicable	(0)	0	0.00%									
	•			0	25	50	100	Question				
Response Rate					N	/lean			STD	Me	Median	
5/15 (33.33%)					4.80			0.45	5.00			

18 - What were the most effective aspects of this course?

Response Rate 2/15 (13.33%)

- · Good overview of the various tools of the program.
- Using the online illustrator book was extremely helpful. Plus, now I have that as a reference for the future.

19 - What, if any, suggestions do you have for the course?

Response Rate

2/15 (13.33%)

- More student interaction would be great. Perhaps a discussion topic each week to encourage students to interact more.
- Perhaps more supplemental practice exercises throughout the course.

20 - Please comment on your instructor's teaching effectiveness:

Valerie Taylor

Response Rate 3/15 (20%)

- Very well prepared, clear outline of the course and each assignment, answered questions very quickly, feedback from assignments was sent quickly and was helpful. The video going through each week's lesson along with tips and tricks was always particularly helpful. All of the links and resources were also great.
- Really enjoyed working with her. Was always available to help and didn't hesitate to provide feedback through each product. Couldn't have asked for a better instructor.
- She was very attentive to her students when they needed help.

21 - Other Comments?

Response Rate 0/15 (0%)

22 - Approximately how much did you spend on textbooks, materials and supplies for this class?										
Response Option	Weight	Frequency	Percent	Percent Responses	Means					
\$0 - 50	(1)	2	100.00%							
\$51 - 100	(2)	0	0.00%]						
\$101 - 150	(3)	0	0.00%]						
\$151 - 200	(4)	0	0.00%]						
\$201 - or more	(5)	0	0.00%]						
				0 25 50 100						
Response Rate										
2/15 (13.33%)										

Course: DigGraphicsw/IllustratorI.X1.Sp17.Online: Dig Graphics w/Illustrator I.X1.Sp17.Online

23 - Were you required to use your laptop for this class?											
Response Option	Weight	Frequency	Percent	Percent Responses		Means					
Yes	(2)	2	100.00%								
No	(1)	0	0.00%								
	·										
				0	25	50	100				
Response Rate											
2/15 (13.33%)											